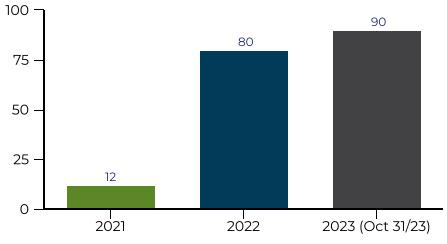
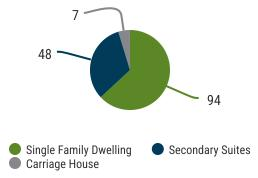
# Short-Term Accommodation & Bed and Breakfast STATS - P 23-14 - Nov 14/23

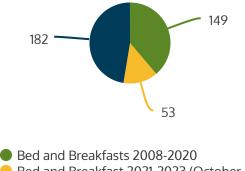
# Number Of STA Applications By Year (Total 182)



## Number of Active STAs per Dwelling Type (total since 2021)



#### STA vs BnB Total Business Licenses Applications



Bed and Breakfast 2021-2023 (October 31)
Short Term Accommodations

## **Active Licenses vs Applications**

Application Type	Active Licenses
Bed and Breakfast 2008-2020	42
Bed and Breakfast 2021-2023 (October 31)	48
Short Term Accommodations	149

## **Bed and Breakfast Applications and Active Licences**

