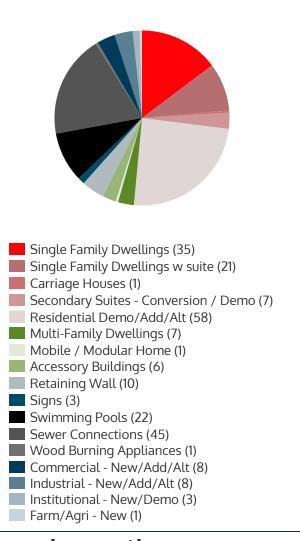
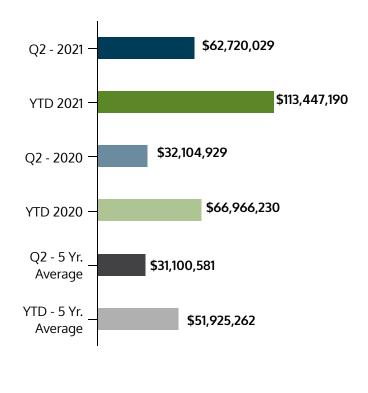
Development Services Q2 - 2021 Building

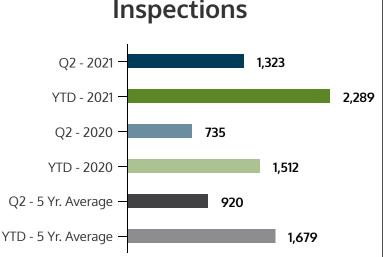
Building Permit Types (Q2 2021)

Construction Value (\$)





- 2021 Q2 processed permits totaling over \$60,000,000 in construction value. This is the highest volume in CWK history.
- No significant decreases due to the pandemic shut downs.



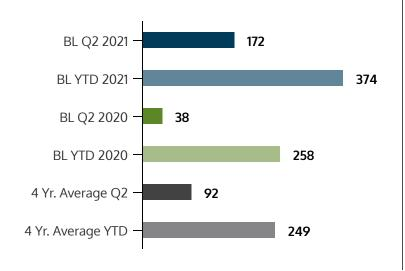
Building Permits Q2 - 2021 — 237 YTD - 2021 — 421 Q2 - 2020 — 152 YTD - 2020 — 284 Q2 - 5 Yr. Average — 168 YTD - 5 Yr. Average — 290

- Increase in building permits for Single Family Dwellings (SFD) and SFD's with suite. SFD's are on the rise compared to the last few years.
- Inspection and building permits are being done at very high levels.

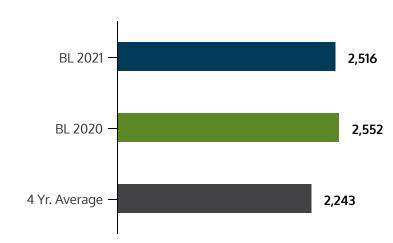
Development Services Q2 - 2021

Business Licensing & Bylaw

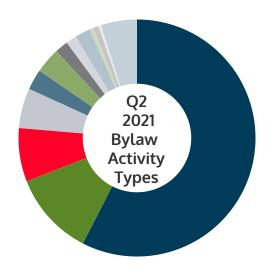
New Business Licenses



Total Business Licenses



Business licensing is anticipated to increase with the implementation of Short Term Accommodations





Traffic Bylaw (190)

Public Health Orders (121)

Good Neighbour (90)

Parks and Public Spaces (47)

Zoning (57)

Other (30)

Secondary Suites (24)

Business Licensing (35)

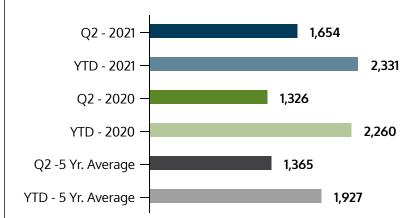
Solid Waste/Illegal Dumping/Bears & Bins (9)

Building Regulation (12)

Signs (5)

Assist Other CWK Dept. (82)

Bylaw Activities

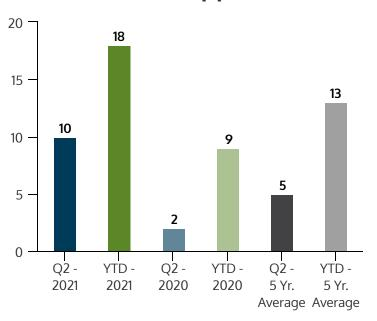


- Public Health Orders Bylaw Activity includes complaints and pro-active inspections of Businesses, Parks, & Trails.
- Pro-Active Inspections Bylaw Activity includes patrols of Parks, beaches, transit stations, skateboard park, Lions Hall, shelter area etc.
- Good Neighbour Bylaw Activity includes, unsightly premises and noise complaints.
- Despite COVID-19 overall work load has not decreased.

Development Services Q2 - 2021

Development Engineering & Planning

Subdivision Applications

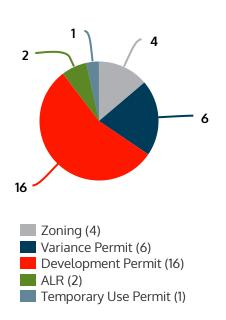


New Lots Created

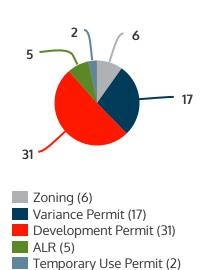


• Continuing to see a variety of subdivision application types, including infill, lot line adjustment, greenfield, and phased strata subdivision

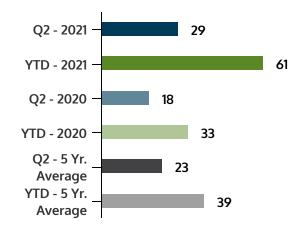
Planning Application Types (Q2 2021)



Planning Application Types (YTD 2021)



Planning Applications

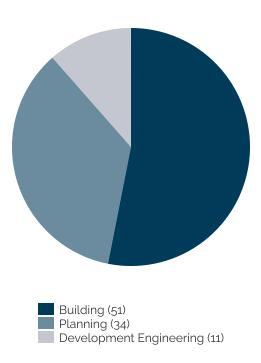


- Planning applications have increased compared to Q2 of previous years.
- Development Permits remain the leading application type, followed by Development Variance Permits.

Development Feedback

Survey Results from May 2020 to June 2021

Total Responses by Department



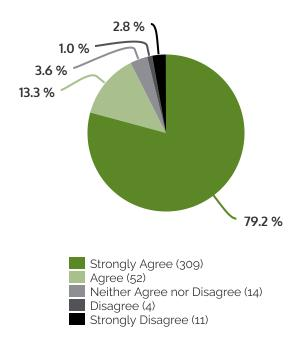
Total Survey's completed = 96

"Words cannot adequately express my gratitude for your patience, understanding and compassion in processing our permit material. Life is a challenge and when one encounter a gentlemen with your character, it warms the heart."

"Believe me when I say that this employee was a shining example of what a public servant can be. You have impacted our live in such a positive manner. Not just the permit process but also the pleasant interaction."

"This employee did a great job of explaining the processes and answering my questions. Thank you."

Total Survey Responses to Each Question



"This employee responded to my query in a prompt ,efficient, and informative manner today. She addressed the topic to my complete satisfaction."

"I had great service with a big smile that made my day. This employee is a great worker that's very hard to see these days. Thank you and again I have nothing to add to the service."

"Both of these employees were very knowledgeable and professional. The city of West Kelowna is lucky to have such amazing employees."