West Kelowna Fire Rescue 2021 Q2

		OVERALL STRENGTH	Career Firefighters	Paid-On Call Firefighters	Admin & Chiefs	Prevention
	Q2 2020	88.6	40	40	5.6	3
	Q2 2021	80.6	40	32	5.6	3



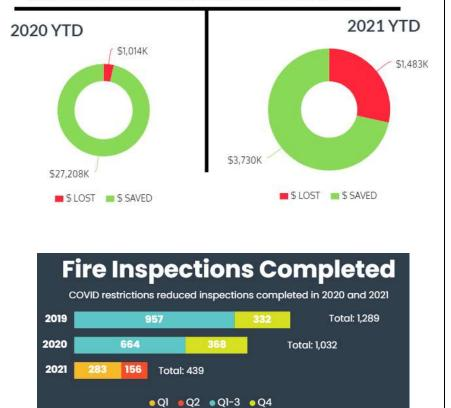
Burning Permits

Due to provincial COVID restrictions, no permits were issued Spring 2020

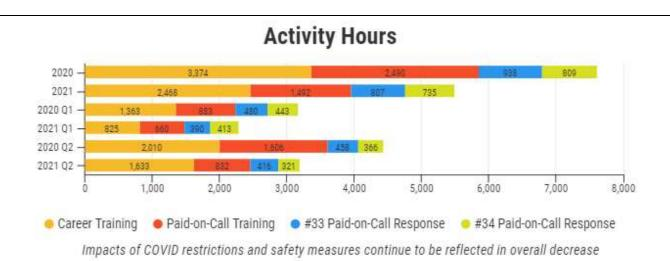
\$\$\$ Lost & Saved

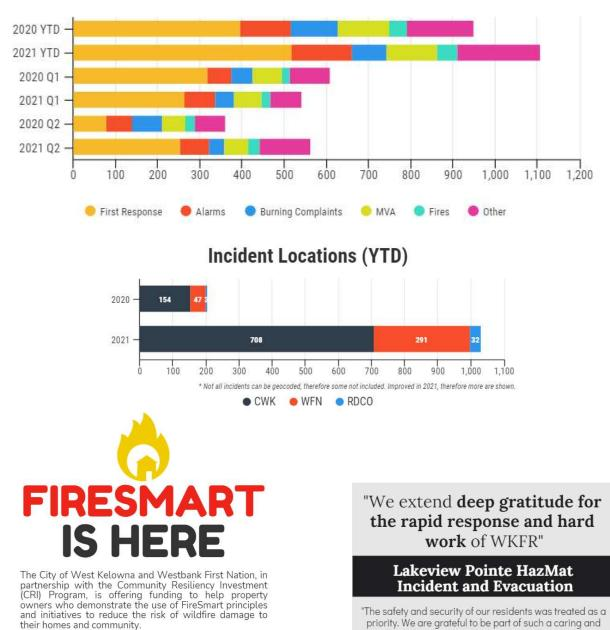


Dollars lost represents the value of property damaged due to fire events, while dollars saved represents the property value undamaged and saved. This metric is useful to evaluate the effectiveness of fire service.









resourceful community. Thank you again - you and your

team have made a big impact on us and our residents."

Incidents

https://www.westkelownacity.ca/firesmart